# **Thames Centre**

# Billing Model for OPP Municipal Policing Services

November 14th, 2023



# **OVERVIEW**

- OPP Service Delivery Model
- OPP Billing Model
- Understanding Your Billing Statement
- CSPA and the Contract Renewal Process
- Questions



# OUR VISION Safe Communities... A Secure Ontario

Safe Communities... A Secure Ontario reflects our unique and dual policing mandate.

As the OPP's vision statement, it captures our goal as a provider of frontline policing for the majority of Ontario's municipalities, roadways, trails and waterways in remote northern and Indigenous communities and rural and urban centres. It is our aim as leaders of a vast array of province-wide public safety programs.

Simply, it is the focus of our strategic plan.





# Understanding OPP Service Delivery

Detachments operate on an <u>integrated</u> <u>service delivery model</u>, whereby they may provide policing services to contract and non-contract municipalities and further meet provincial policing commitments under the PSA.

The OPP accurately tracks service provided to municipalities using the **Daily Activity Reporting (DAR) system**, ensuring they do not pay for provincial resources or obligations.

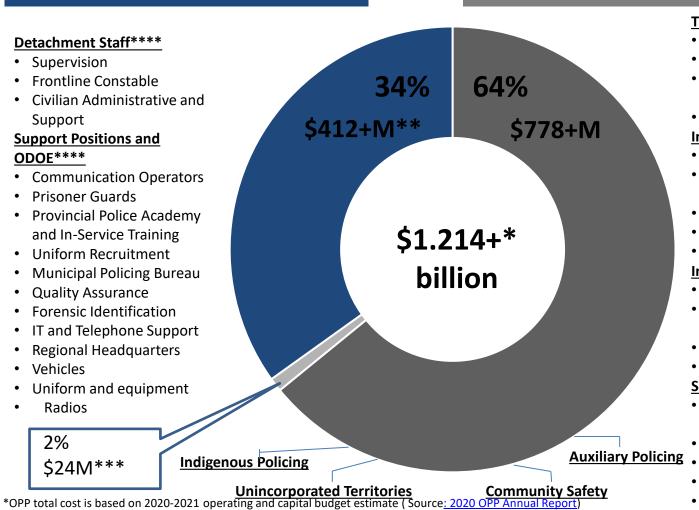
# **Integrated Service Delivery Model Benefits for Municipalities policed by the OPP:**

- Enhanced flexibility in meeting changing policing demands at a lower cost than having one detachment service one municipality;
- Provides economies of scale by allowing municipalities and the province share the cost of detachment supervisory and administrative positions and detachment infrastructure;
- Allows for coordinated policing strategies for the issues that often span multiple jurisdictions;
- Being part of a larger policing model allows communities to engage and partner with various agencies (e.g., community safety agencies) outside their municipal boundaries.

# **Ontario Provincial Police: Resources (2020-2021)**

# **MUNICIPAL POLICING RESOURCES**

# PROVINCIAL / SPECIALIZED RESPONSIBILITIES



- **Traffic Safety**
- Aircraft Enforcement
- **Provincial Traffic Safety Program**
- Snowmobile All-Terrain Vessel Enforcement
- Waterways and King's Highway

### **Investigations**

- **Criminal Investigations**
- **Child Sexual Exploitation** Investigations
- Anti-Rackets
- **Organized Crime**
- **Investigation and Support**

#### Intelligence

- **Covert Operations**
- Provincial Anti-Terrorism and **Hate Crimes**
- **Analysis and Information**
- Field Intelligence

### **Specialized Response Teams**

- Tactical Emergency Medical Services
- **Aviation Services**
- Canine Unit
- **Emergency Response Team**
- **Negotiations**
- Tactics and Rescue Unit
- **Underwater Search and** Recovery Unit
  - **Urban Chemical Response Team**

- \*\* OPP municipal policing estimated cost for 2021 (excluding recoveries for municipalities in a 3+ years post-amalgamation transition contract)
- \*\*\*\$23.6M recoveries (including one-time initial cost) for OPP policing services provided to municipalities in a 3+ years postamalgamation transition contract
- \*\*\*\*Municipalities are billed for the portion of detachment, support positions and other direct operating expenses (ODOE) required to meet their service demands

# **OPP Municipal Cost Recovery**

 The billing model is provincially focused and divides the majority of municipal policing costs into two categories.

+

# **Base Services**

Allocate among municipalities on an equal per property basis

(households, commercial and industrial properties)

- Legislated activities (crime prevention, officer availability to respond to emergency calls for service 24 hours a day, general and directed patrol, victim assistance, etc.)
- Proactive policing (RIDE, traffic safety, community policing, intelligence gathering etc.)
- Officer training and administrative duties
- All Inspector and Staff Sergeant positions

# **Calls for Service**

Allocate the costs to municipalities based on their individual usage level

- Crime calls (assaults, break & enter, mischief, domestic & family disputes, drug offences, etc.)
- Provincial Statutes (Mental Health Act, Trespass to Property Act, landlord/tenant disputes, etc.)
- Motor vehicle collisions (property damage, personal injury, fatal, etc.)
- General calls for service (false alarms, lost property, missing person, etc.)
- Does not include incidents normally generated through proactive policing

# **Additional Other Costs**

Municipalities are billed on their specific usage:

Overtime Court security Cleaning/Caretakers

Accommodations Enhancements Prisoner Transportation\*

\* Prisoner transportation cost is allocated to all municipalities on an equal per property basis.

### **OPP 2024 Annual Billing Statement**

Thames Centre M

Estimated costs for the period January 1 to December 31, 2024

Please refer to www.opp.ca for 2024 Municipal Policing Billing General Information summary for further details.

		-	Cost per Property \$	Total Cost
Base Service	Property Counts			
	Household	5,432		
	Commercial and Industrial Total Properties	343 5,775	165.59	956,262
Calls for Service	(see summaries)			
	Total all municipalities	183,003,471		
	Municipal portion	0.4161% —	131.86	761,497
Overtime	(see notes)		15.16	87,536
Prisoner Transportation	(per property cost)		1.12	6,468
Accommodation/Cleaning Serv	ices (per property cost)	70-	4.90	28,298
Total 2024 Estimated Cost		-	318.63	1,840,060
2022 Year-End Adjustment	(see summary)			14,046
Grand Total Billing for 2024				1,854,106
2024 Monthly Billing Amount				154,509

# OPP 2024 Calls for Service Billing Summary

### Thames Centre M

Estimated costs for the period January 1 to December 31, 2024

		Calls f	or Service	Count		2024	Total	% of Total	2024
Calls for Service Billing Workgroups	2019	2020	2021	2022	Four Year Average	Average Time	Weighted Time	Provincial Weighted	Estimated Calls for
						Standard		Time	Service Cost
					Α	В	C = A * B		
					Note 1			Note 2	Note 3
Drug Possession	6	12	10	4	8	6.9	55	0.0030%	5,557
Drugs	3	4	1	2	3	80.6	202	0.0111%	20,284
Operational	793	800	725	803	780	3.8	2,965	0.1631%	298,474
Operational 2	543	257	216	167	296	1.5	444	0.0244%	44,659
Other Criminal Code Violations	27	24	19	21	23	7.3	166	0.0091%	16,718
Property Crime Violations	321	294	243	305	291	6.3	1,832	0.1008%	184,395
Statutes & Acts	86	87	115	102	98	3.5	341	0.0188%	34,353
Traffic	204	200	219	229	213	3.8	809	0.0445%	81,480
Violent Criminal Code	58	51	41	45	49	15.4	751	0.0413%	75,576
Municipal Totals	2,041	1,729	1,589	1,678	1,759		7,564	0.4161%	\$761,497

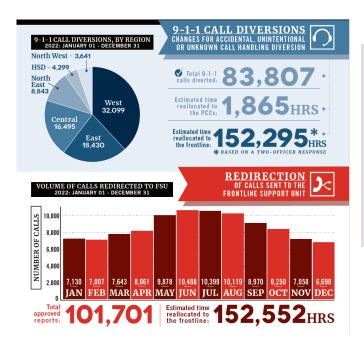


# FRONTLINE EFFICIENCIES

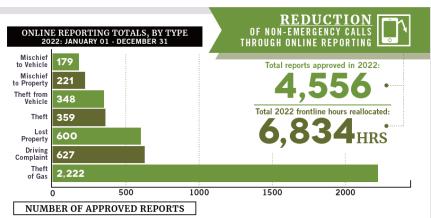
FHROUGH RESPONSE, REDIRECTION, REDUCTION & AUTOMATION
YEAR 3: JANUARY 01 - DECEMBER 31, 2022

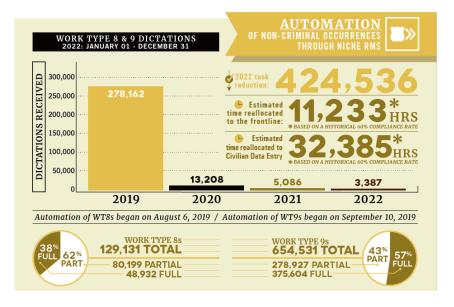
TOTAL FRONTLINE HOURS REALLOCATED

325,556
(01 JANUARY - 31 DECEMBER)











# OPP Billing Model Policing Costs Year over Year Cost Comparison Chart

Municipality	Thames Centre M
Agreement	Section 10

Agreement Section 10

Detachment Middlesex

Year	Year Cost Prope Status Cou		Total Cost  Before Cap Capped		Year over Year Cost Variance Before Cap	Cost Per F	OPP Average Cost per Property	
2015	Reconciled	5.213	\$1.673.776	\$1.673.776		\$321	Capped \$321	\$354
2016	Reconciled	5.333	\$1,693,666	\$1,693,666	1.2%	\$318	\$318	\$350
2017	Reconciled	5.352	\$1,706,648	\$1,706,648	0.8%	\$319	\$319	\$350
2018	Reconciled	5,365	\$1,740,275	\$1,740,275	2.0%	\$324	\$324	\$358
2019	Reconciled	5,481	\$1,805,481	\$1,805,481	3.7%	\$329	\$329	\$362
2020	Reconciled*	5,535	\$1.829.597		1.3%	\$331		\$356
2021	Reconciled*	5,559	\$1,868,453		2.1%	\$336		\$358
2022	Reconciled*	5,594	\$1,88	\$1.880.788		\$336		\$357
2023	Estimate*	5,682	\$1,82	4,452	-3.0%	\$321		\$346
2024	Estimate*	5,775	\$1,84	0,060	0.9%	\$31	9	\$348

<sup>\* 2019</sup> was the final year of the 5 year phase-in period, no caps have been applied after 2019.

OPP MUNICIPAL POLICING COSTS OPP Billing Model Cost-Recovery 8  To view costs for a municipality in a chart format please refer to the "Cost Comparison Chart" tab.			2024 Estimate	l Property Count - 1 ed Total Municipal F \$428,339,915 Average per Prope	Recoveries -	2023 Total Property Count - 1,202,724 2023 Estimated Total Municipal Recoveries - \$416,132,269 2023 Estimated Average per Property Cost - \$346		
				2024				
			Estimated <sup>2</sup> (No Phase-in Cap for 2024)		Estimated <sup>2</sup> (No Phase-in Cap for 2023)			
Municipality <sup>8</sup>	Detachment	Status as of September 30, 2023	Property Count¹	Total Cost	Per Property Cost	Property Count¹	Total Cost ▼	Per Property Cost
Adelaide Metcalfe Tp	Middlesex	Section 5.1	1,160	461,205	398	1,157	460,480	398
Lucan Biddulph Tp	Middlesex	Section 5.1	2,374	654,682	276	2,298	644,687	281
Middlesex Centre M	Middlesex	Section 5.1	7,479	2,306,309	308	7,252	2,294,127	316
Newbury V	Middlesex	Section 5.1	237	96,638	408	236	87,237	370
	Middlesex	Section 5.1	2,799	965,001	345	2,787	938,131	337
North Middlesex M	maalooox							
North Middlesex M Southwest Middlesex M	Middlesex	Section 5.1	2,791	900,932	323	2,779	898,161	323

# **OPP Contract Expiry Options**

Extend existing s.10 contract for a 1 or 2 year term with an amending agreement Renew s.10 contract for a 3, 4, 5 or 6-year term with a new contract agreement

Revert to s.5.1 Non-Contract Arrangement on January 1st, 2024

Contract will conclude on either the expiry date or when the CSPA comes into force

Arrangement will remain in effect until the CSPA comes into force or if new s.10 agreement is requested

- Municipality decides on term of agreement and advises the OPP
- OPP will draft agreement. Municipality confirms and passes by-law. Municipality seals by-law and emails copy to OPP
- OPP will draft final agreement. Municipality will sign and seal agreement, and email copy to OPP
- OPP will process final agreement with the Ministry of Solicitor General's Office

 Notification on municipal letterhead to the OPP is required

# 3 Things to Know about the "New Policing Act"

### 1. Community Safety and Policing Act, 2019

The Comprehensive Ontario Police Services Act, 2019, received Royal Assent on March 26, 2019, but some sections have not yet been proclaimed into force. This act creates the Community Safety and Policing Act, 2019 (CPSA), which will come into force on a date to be determined. When the CPSA and its regulations come into force, it will repeal and replace the current Police Services Act (PSA).

### 2. OPP Detachment Boards

S. 67-71 of the CSPA provide details on the OPP Detachment Boards. When the CSPA comes into force, the PSA will be repealed and the existing s.10 boards will cease to exist. The CSPA will require there to be one or more OPP detachment boards for each detachment of the OPP that provides policing in a municipality or a First Nation reserve, if the regulations allow for it.

#### 3. OPP S. 10 Contracts

Under the CSPA municipalities policed by the OPP will not have the option to enter into a contract for OPP policing services. Expiring s. 10 agreements for OPP policing services will be renewed until the CSPA and its regulations come into force. Further clarification on the transition from s.10 agreements to a "non-contract arrangement" under CSPA for the provision of OPP policing services are to be developed.





Ontario Provincial Police Ontario Provincial Police - Careers



@officialOPP



### **INSTAGRAM**

ontarioprovincialpolice opp hire



#### YOUTUBE

EN - Ontario Provincial Police FR- Police Provinciale de l'Ontario



### **TWITTER**

@OPPCommissioner @OPP @OPP News @OPP Hire @OPP\_Indigenous

OPP East Region @OPP\_ER OPP West Region @OPP WR OPP Central Region @OPP CR OPP North East Region @OPP\_NER OPP North West Region @OPP NWR

**OPP Highway Safety Division** @OPP HSD

# **RESOURCES:**

### INTERNET

www.opp.ca/billingmodel www.opp.ca/municipalpolicing www.opp.ca/contractproposals

## CALL US

Municipal Policing Bureau 777 Memorial Avenue, 2<sup>nd</sup> Floor, Orillia ON L3V 7V3 Office: 1-705-329-6224

(Sgt Rob Griffin)

Cell: 705-619-1160